

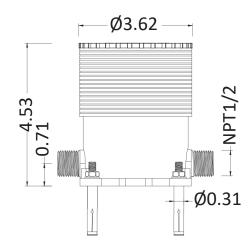


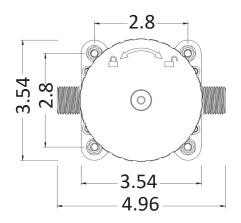
Features:	 10 GPM @ 45PSI 1.5 GPM Flowrate on Handshower Seperate handheld shower wand European Ceramic Cartridges Rough In Box Included
Code Compliance:	 IAPMO UPC Certified ASME A112.18.1 CEC Compliant ASME A112.18.3 (Backflow Prevention)

Colors:



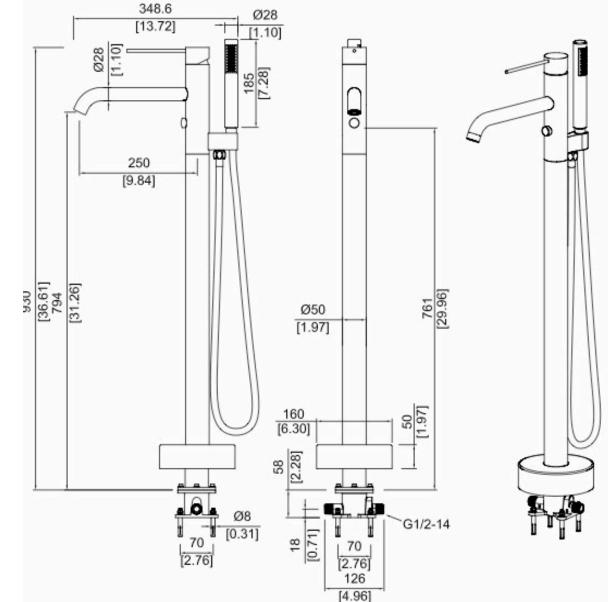
Finish: Polished Chrome | Brushed Steel







Unit: mm/in



AT-04 Technical Specifications